# SHERPA Z50D212





### **TECHNICAL DATA**

#### **SHERPA Z50 D212**

Motor

Manufacturer Kubota Type D902

Capacity 18/25 KW/Hp
Revolutions per minute 3600 rpm
Adjusted amount of revolutions 3000 rpm

Number of cylinders

Cooling Water cooled (coolant)

Fuel tank capacity Diesel 5 l

Drive system Hydrostatic through 4 hydraulic wheel motors

**Speed** 0-8 (proportional) km/h\*

**Capacity data** 

Breakout force 726 kg
Tractive force 515 kg\*
Hydraulic drive- and working system 42/190 l/bar

Hydraulic tank capacity 42 l

Tires

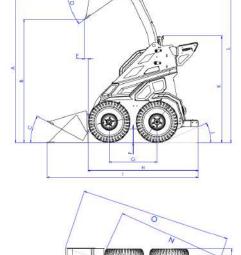
Standard 20x11.00-8 - Trac profile tires

**Brakes** 

Braking system Hydrostatic through 4 hydraulic

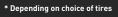
wheel motors

**Steering** Skid steering



#### Dimensions in mm on standard tyres

A Max. height pallet forks	2051	J Rear angle	23,5°
B Max. dump height	1700	K Height machine	1495
C Angle bucket low	280	L Total max height	2590
D Bucket angle when dumping	35°	M Width narrow tires	860
E Length from front wheel to bucket when dumping	50	M Width wide tires	1140
F Ground clearance	188	N Turning radius	1664
G Wheelbase	657	O Turning radius with bucket(76cm)	2208
H Length machine (folded footplate)	<b>1519</b> (1345)		



I Length machine with bucket



2075

## TECHNICAL DATA SHERPA Z50 D212

**Electrical system** 

Voltage 12 V

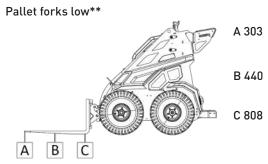
Battery capacity 45 Ah

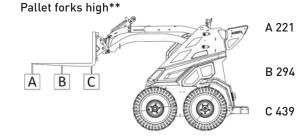
Max. Dimensions (L mm x B mm x H mm, without bucket)

Standard 1519 x 1140 x 1495

Kerb weight 862 kg (with standard tires)

#### Tipping loads (kg)\*





- \* Including driver 75kg
- \*\* Consider a safety factor of 30%

#### SHERPA Z50 D212

The unquestionable powerhouse of the SHERPA Z-series – the Z50 will successfully take on any challenge! This machine is 114 centimetres wide and equipped with a reliable 25 hp Kubota D902 diesel engine. That makes this machine the most powerful skidsteer in our line up.

More information? Call us +31 412 61 33 44

Canadabaan 14 | 5388 RT Nistelrode | www.sherpaminiloaders.com



